

Catalog #: Project:

Notes:


Type:

Date:

2" acrobat LED Wall Wash

Remodel Housing

Round or Square / Trimmed or Trimless



Wattage	ССТ	Delivered Lumens	Efficacy	
10W	3000K	509lm	51lpw	
15W	3000K	758lm	51lpw	
20W	3000K	900lm	45lpw	
Lumens will vary depending on CCT & optic				

Description

- Acrobat wall wash delivers uniform vertical and horizontal wall distribution through a 2" aperture.
- · No ceiling access required.

Field Replaceable LED Light Engine

- 10W, 15W or 20W LED with 2 SDCM binning
- 2700K, 3000K, 3500K or 4000K at 90 CRI
- 50,000 hours at 70% lumen maintenance (L70)

Field Replaceable Dimming Driver

- Power factor > 0.9, 50/60Hz
- Multiple dimming drivers available
- Complies with IEEEC62.41 surge protection

Adjustability

Locking 360° horizontal rotation. Adjust to 0° for spacing of 1.5 feet from wall and fixture opening center and 1.5 feet from fixture opening center to fixture opening center. Adjust to 5° for spacing of 2 feet from wall and fixture opening center and 2 feet from fixture opening center to fixture opening center. (Note: 2" ceiling thickness limits mechanism to 25° tilt).

Housing

Non-IC rated housing must be kept a minimum of 3" from insulation. 18 gauge galvanized steel housing and junction box with (3) 1/2" trade size knockouts. Includes (2) steel compression clips for installation below the ceiling. Max. ambient temperature: $104^{\circ}F$ ($40^{\circ}C$)

Ceiling Thickness

- Accommodates ceiling thickness from 1/2" to 2"
- · Delivered lumens are maintained through entire range

Trim Style

- Round spun aluminum cut angle trim in anodized finishes available, consult factory for custom finishes
- Square die-cast aluminum cut angle trim in powder coat finishes available, consult factory for custom finishes
- Trimless mud plate option available

Emergency

Remote inverter operates for 90 minutes with remote test switch available, requires above ceiling access.

Listing/Warranty

- Patent pending
- Five (5) year limited warranty
- UL listed to US and Canadian standards for damp locations



Housing Order Matrix (Example: A2-RM10S-RWH00)

Installation Type	Wattage	Driver		Aperture	Flange Finish	Rev
A2-RM (Non-IC)	10 (10W) 15 (15W) 20 (20W)	SR1 ¹	(ERP, Universal Dim, Triac/ELV/0-10V 1% 120-277V) (Remote ERP, Universal Dim, Triac/ELV/0-10V 1% 120-277V)	-R (Round) -S (Square)	WH (White) BL (Black) SA (Satin Aluminum) BZ (Bronze) TL (Trimless)	00

Forward and reverse phase dimming at 120V only
Driver is accessible from below ceiling

Trim Order Matrix (Example: A2-7RWH2750-00)

Trim	Aperture	Reflector Finish	CCT / CRI	Optic	Rev
A2-7	R (Round) S (Square)	WH (White) CA ² (Clear Alzak) BL (Black) SA (Satin Aluminum) BZ (Bronze)	27 (2700K / 90 CRI) 30 (3000K / 90 CRI) 35 (3500K / 90 CRI) 40 (4000K / 90 CRI)	, ,	-00

2. Available in round aperture only

Accessories

ABAT-RGNPLT-RND ABAT-RGNPLT-RND10 ABAT-RGNPLT-RND5 ABAT-RGNPLT-SQ	(Round Rough-in Plate) (Round Rough-in Plate, 10pcs) (Round Rough-in Plate, 5pcs) (Square Rough-in Plate)
ABAT-RGNPLT-SQ10	(Square Rough-in Plate, 10pcs)
ABAT-RGNPLT-SQ5	(Square Rough-in Plate, 5pcs)

Emergency

EM-1000	(25W	LED	Remote	Inverter)
EM-1002	(10W	LED	Remote	Emergency Driver)
EM-1003	(35W	LED	Remote	Inverter)
EM-1004	(50W	LED	Remote	Inverter)

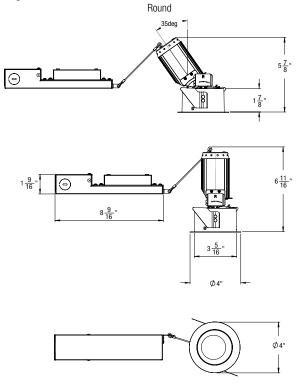
Spec-00099 Revised 10/24/2022



2" acrobat LED Wall Wash

Remodel Housing

Round or Square / Trimmed or Trimless



Ceiling Cut-out: 3-3/8" Ø



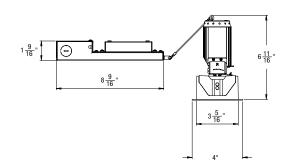
Θ

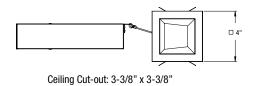
Туре:

Date:

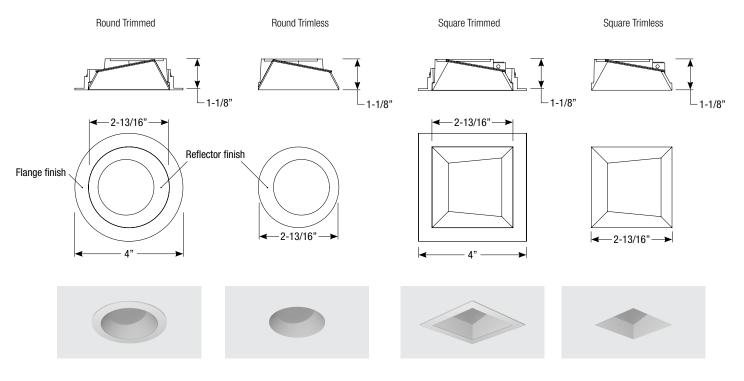
5<u>7</u>"

Square





Trim Dimensions



Spec-00099 Revised 10/24/2022

